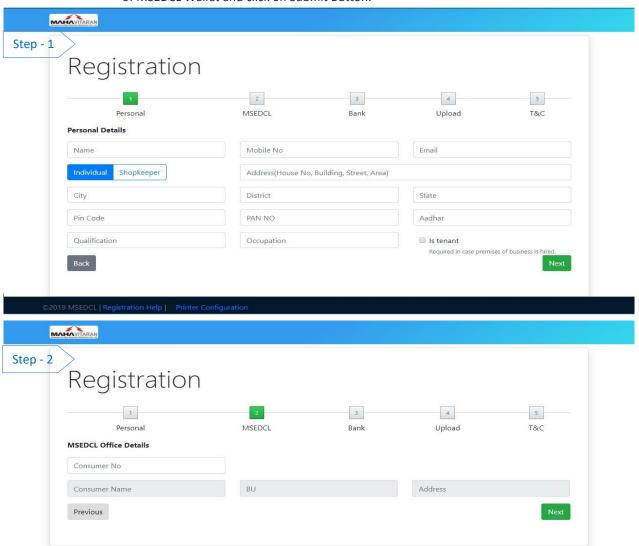
Maharashtra State Electricity Distribution Co. Ltd.

Wallet User Manual

Registration

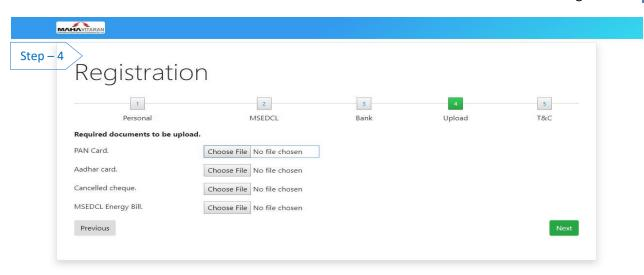
- 1. Type occs.mahadiscom.in/occsWallet/index in your browser
- Click on Register
- 3. Fill Up Following information:-
 - 1. Personal Details
 - 2. MSEDCL Office Details
 - 3. Bank Details
 - Required documents to be upload.
 - PAN Card.
 - Aadhar card.
 - Cancelled cheque.
 - ✓ MSEDCL Energy Bill.
 - ✓ Shop Certificate/Gram-Panchayat Letter. (Required only Shopkeepers.)
 - ✓ GST Certificate. (Required only if GST is applicable.)
 - ✓ Tenancy agreement. (Required in case premises of business is hired.)
 - 5. Terms And Conditions

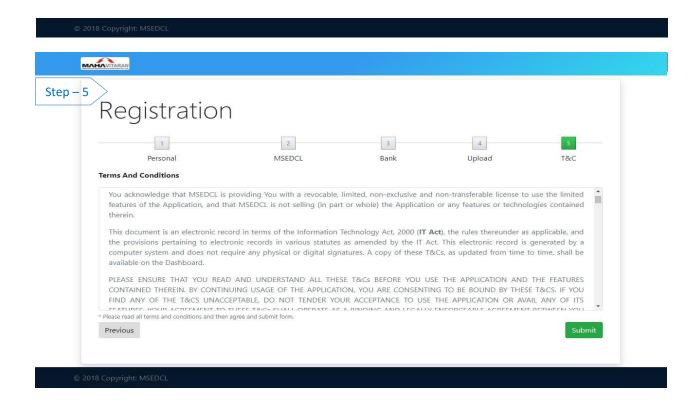
Read Terms and Conditions carefully and tick the check box of Agree to terms and conditions of MSEDCL Wallet and click on Submit Button.





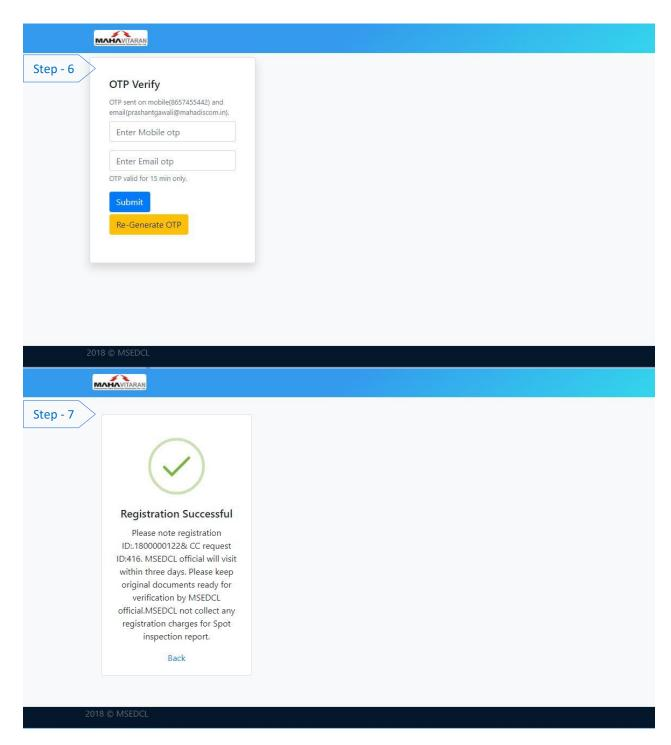






_

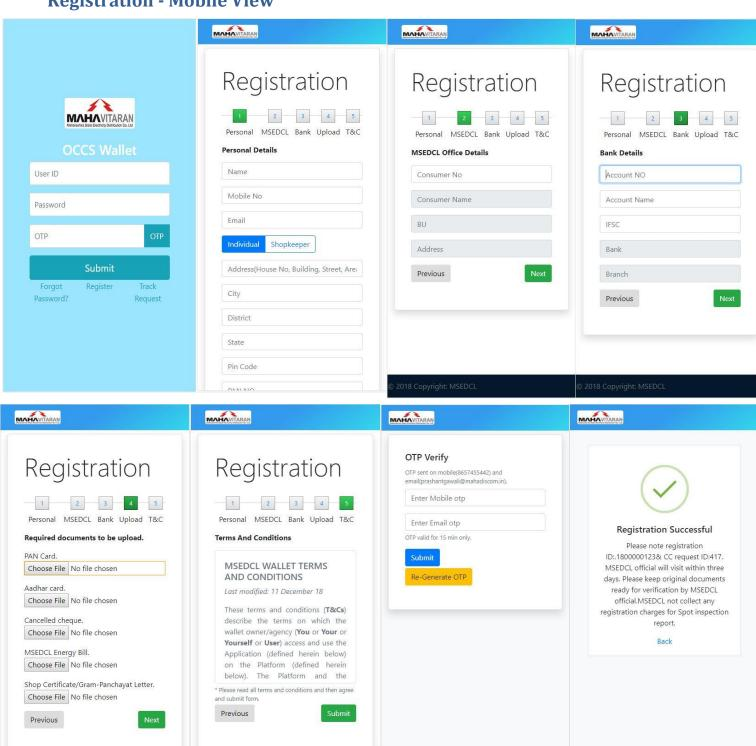




After successful registration, email will be sent to respective agency and MSEDCL Offices.



Registration - Mobile View





Track Request

- 1. Type occs.mahadiscom.in/occsWallet/index in your browser
- 2. Click on Track Request
- 3. Enter Registration ID.
- 4. Click on Track.

